## Singing on a bench

solo viola For Karen Aukner



## Singing on a bench

## rigoroso - ritmico ↓= 72

Erik S. Dæhlin


'Tap' (with left hand only) and glissando (always upwards)

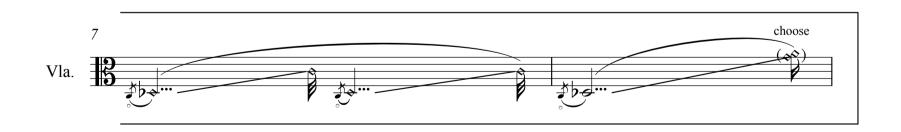








Use these four bars to create a sequence of approx. 30 seconds. Alter between the bars - making different combinations. Also change gradually between c.l. tratto (only wood of bow) and c.l. semi-tratto (50% wood 50% hair) together with different bow pressure when playing.








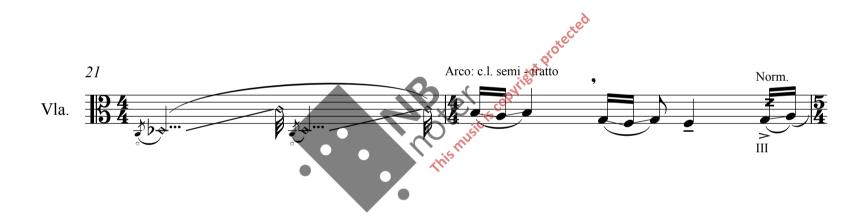


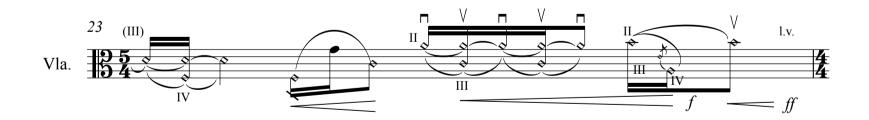


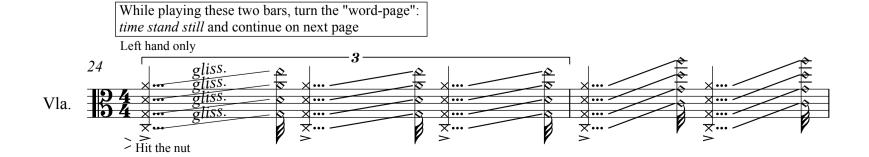


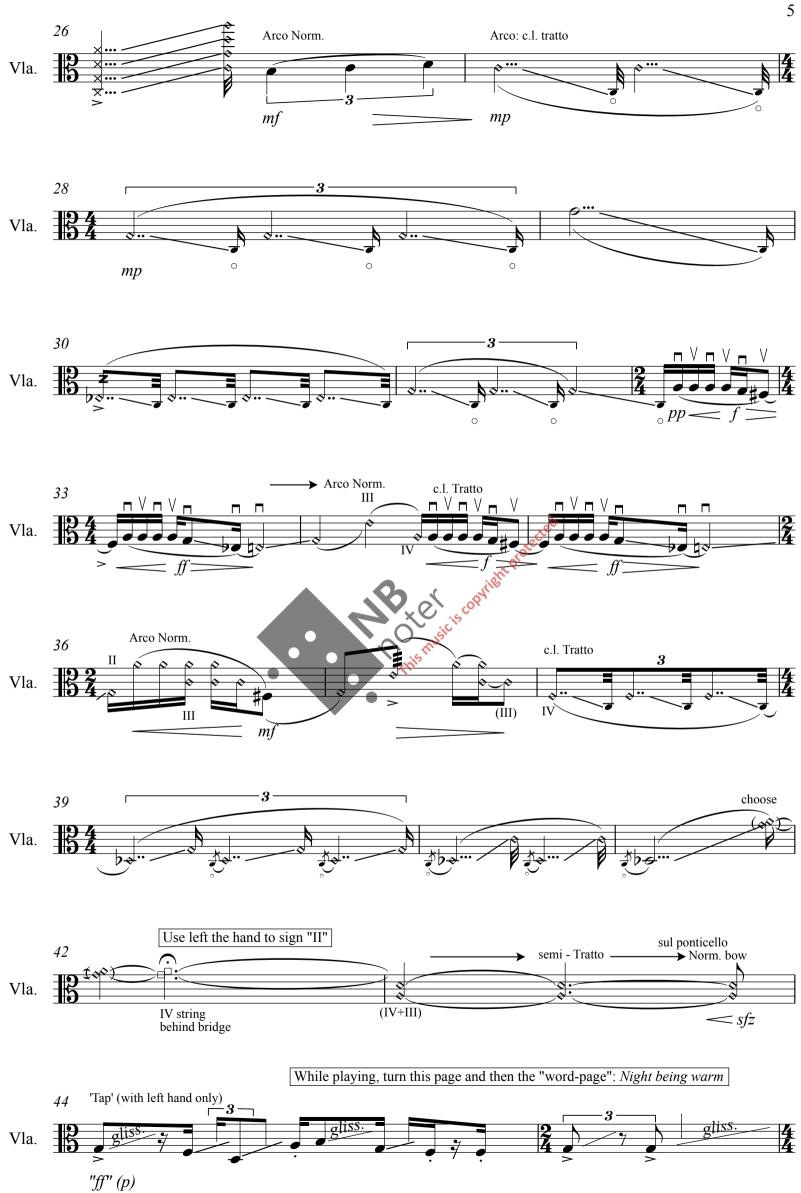









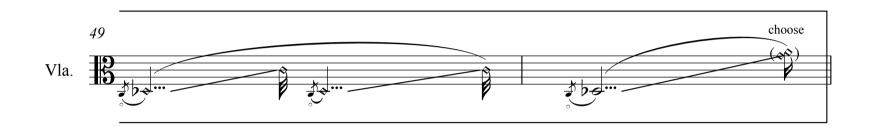









Use theese four bars to create a sequence of approx. 30 seconds. Alter between the bars - making different combinations. Also change gradually between c.l. tratto and c.l. semi-tratto together with different bow pressure when playing.

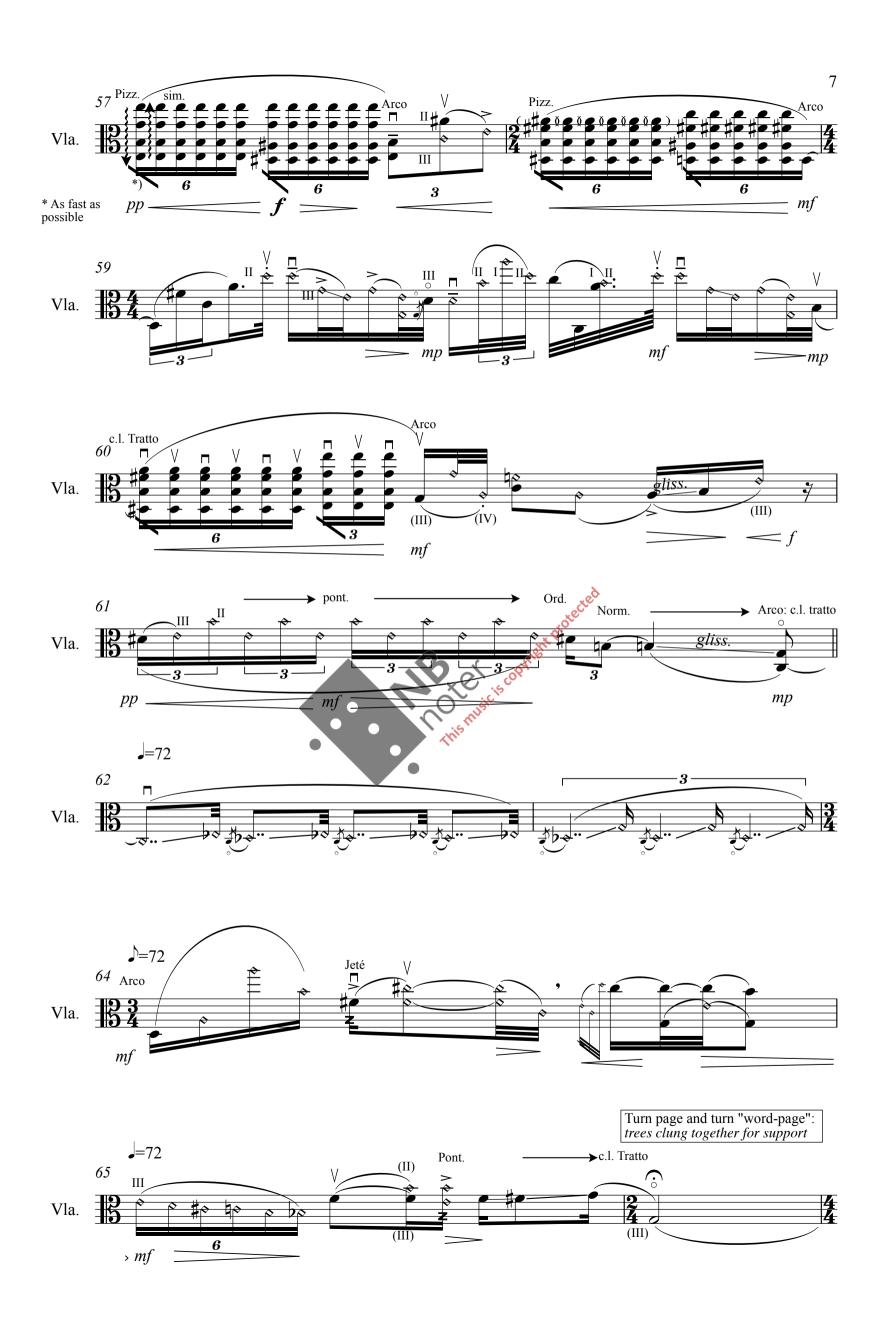


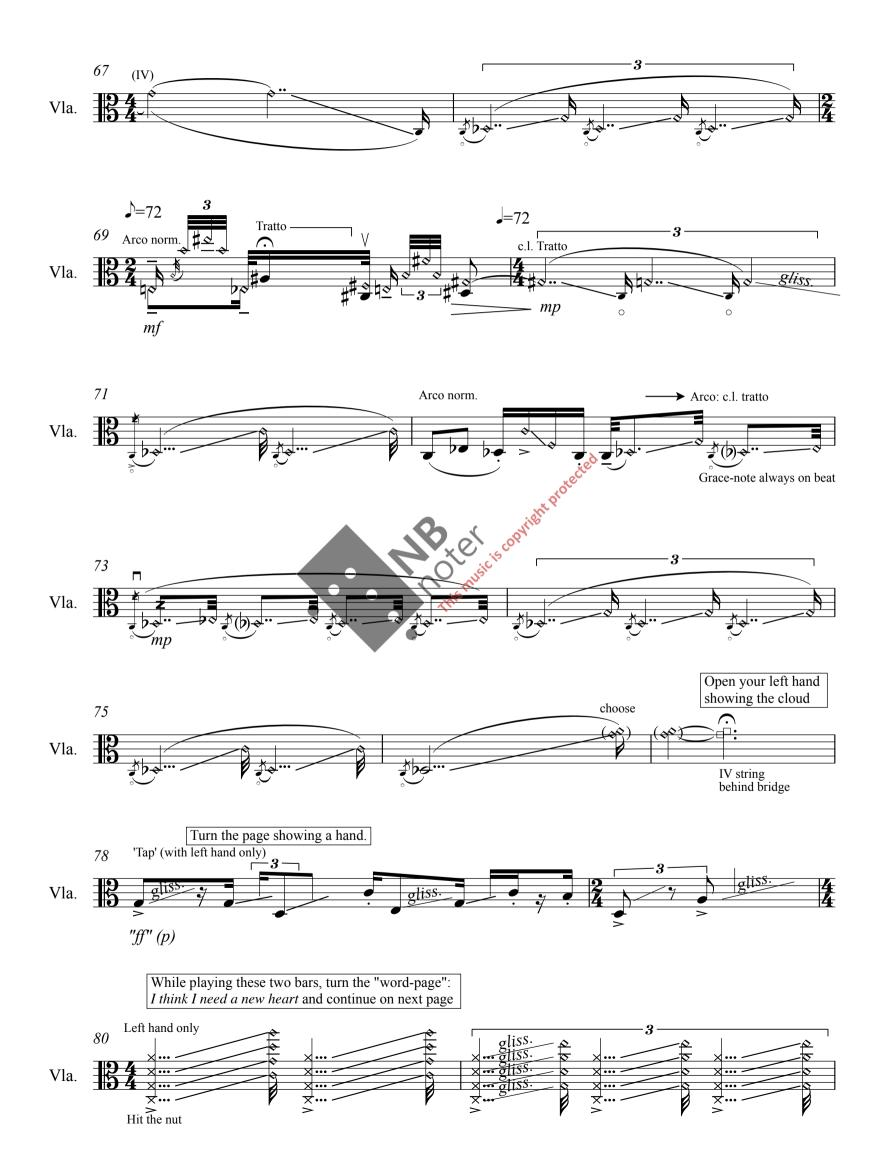



















Turn page and turn "word-page": close your eyes






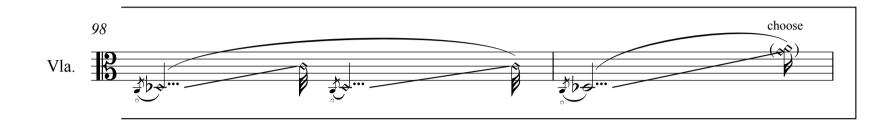







Use these four bars to create a sequence of approx. 30 seconds. Alter between the bars - making different combinations. Also change gradually between c.l. tratto and c.l. semi-tratto together with different bow pressure when playing.





When you hear the sound of rain coming from the loudspeakers, continue attacca with this bar:



"Singing On A Bench" consists of a written score and some written text. Both are to be 'infiltrated' with eachother. This is to be done in a way so that the pages of text could be turned according to the score. Pages with text is to be turned as smoothly as possible over the edge of the black notestand facing the audience. Therefore these pages should be put together with plastic or wire binding on the top, with the front against the score/notestand. The text is successively shown:

met her on a bench venerable trees ooo-ooo-ooo-otime stand still night being warm trees clung together for support




I think I need a new heart close your eyes beneath her breath as to herself

The musician also have to draw a cloud inside the palm of the left hand. This should be done with a black permanent marker.

In bar 42, the musician have to make a sign. This means using the left hand doing this sign:





A cd/cassette is also a part of this piece. It is to be put on by the musician at the end of the piece. The sound should fusion with the instrumental sound, bar 100. Preferably an old cassett deck player should be used. The sound from the cd should then be recorded on a recordable tape. It should be placed on a notestand or small table.